



INNOVATION'S

NEW WORLD ORDER

A melting pot of timelessness and technology, Japan is a world of contrasts where the traditional and the modern are skilfully bound together. Combined with its rich culture and renowned artisanal craft, Japan knows no bounds when it comes to its many artforms.

Meet the new Lexus IS, a luxury sport sedan that mindfully honours the traditions of Japanese craftsmanship with new world innovation. The new IS combines imaginative technology and leading driving dynamics in one evocative design, resulting in uncompromising attention to detail that allows the driver to enjoy a comfortable driving experience with exceptional performance.

From the luxurious interior to the eye-catching exterior, the touch of our *Takumi* craftsmen has been applied to every inch of this sporty sedan.





TAKING

CHARGE

Like traditional manga art combines powerful narratives with increasingly evolving modern styles and visuals, the Lexus IS Hybrid range merges the pinnacles of traditional technology with the latest in hybrid vehicle innovation.

The Lexus IS is fitted with an advanced Lexus petrol-electric hybrid engine, which uses a revolutionary Self-Charging Hybrid system that produces electrical energy every time the brake pedal is pushed down. This means that the Lexus IS Hybrid is always charged the brake pedal is pushed down. This means that the Lexus IS range is fueland ready for eco-friendly, out-of-this-world adventures. The Lexus IS range is fueland ready for eco-friendly, out-of-this-world adventures.







SUPERIOR TRACK RECORD

Inspired by an ancient Japanese philosophy that blends skill and spirit, the Lexus IS is as smooth to drive as it is exhilarating. The combined power from the 2.5-litre petrol engine and the nickel-hydrogen battery system is 164kW and torque is rated at 221Nm. An Electronically-Controlled Continuously Variable Transmission (ECVT) maximises both efficiency and performance.

When it comes to extraordinary engineering, there's no other option but to go all in. Countless hours were spent calculating the camber and radius of every corner to engineer what could be the most demanding testing ground in the world: the Shimoyama track in Japan.

The newly designed Lexus IS, the first to be honed on this track, has been refined even further by our *Takumi* masters to create optimal agility and give the most linear response possible. The reinforced chassis also offers a more controlled driving experience, especially around corners, making the driver feel more empowered behind the wheel. With all this in mind, the new Lexus IS line-up delivers a connection between vehicle and driver that's more visceral than ever before.

ART THAT MOVES YOU

Like the ancient Japanese artforms of manga and origami, the exterior of the new Lexus IS is meticulously sculpted by our *Takumi* masters to offer an unrivalled level of craftsmanship. The wider stance and dramatic character lines of the redesigned IS are sure to capture the attention of both driver and onlooker.

With unparalleled commitment to handcrafted perfection, there's beauty to be found in every detail. From any angle, the new IS could be nothing else but a Lexus. Its muscular fenders, straight-line-type rear combination lamps sporting an "L" motif, and three-dimensional bumper garnishes add to its presence on the road.



EXTERIOR FEATURES

A ALLOY WHEELS

With 18-inch alloy wheels on the IS 300h EX and IS 300h SE models and a striking 5-twinspoke design, you'll cruise into a new dimension of confidence and class every time you drive your Lexus IS sports sedan.

B MOONROOF*

Take control with the electric, tilt and slide glass moonroof that allows you to decide how much moonlight or sunlight you want shining through your Lexus IS. You can also decide on how much fresh air you desire with our convenient one-touch control.

C REAR COMBINATION LAMP

The new Lexus IS features a rear combination lamp, designed with L-shaped lightbars, giving your vehicle an exclusive Lexus flare that sets it apart from other sports sedans. The ultramodern taillamps create a continuous line across the back of the car, creating a wider and more aggressive appearance, making it the envy of every vehicle on the road.

D **POWER BOOT**

The Lexus IS is as elegant in form as it is in function, and the boot is no exception. The power boot can be operated remotely for your convenience, and also features locking sensors to ensure you never forget your keys inside your Lexus or find yourself locked out. The boot also has a locked-linked system which unlocks automatically when the doors are unlocked, plus there's an emergency release lever installed inside for even more peace of mind.









STEP INTO

INTERIOR

The new Lexus IS combines its modern artisanal design with exceptional luxury. Guided by Omotenashi, the Japanese philosophy of hospitality and comfort, the exquisitely handcrafted interior is both modern and welcoming.

The centre display now offers both touch operation and remote operation for enhanced usability. Further refining the driving experience, a dual-zone climatecontrol system features individual settings to allow the driver and front passenger to adjust their preferred temperatures.

Seating throughout the Lexus IS is as adaptable as it is striking. The low-set, eight-way power-adjustable front seats provide peak comfort, while standard 60:40 split fold-down rear seats provide remarkable versatility. A rear seat reminder system is available as an addition — it displays a message to prevent the driver from exiting the vehicle with their belongings left in the rear seats, when a rear door is opened and closed.



INTERIOR FEATURES



MYLEXUS APP

Experience greater connectivity with your Lexus IS by using the MyLexus App. When drivers use the app, they open up a whole new world of personalised offerings and customisable features, which include Wi-Fi, roadside assistance and more. See the back of the brochure for more information.



STEERING WHEEL CONTROLS

Without having to take your hands off the wheel, you can control audio, use voice command features, access cruise control and much more. Additionally, the 3-spoke leather steering wheel, inspired by the Lexus LFA, has finger rests which make steering more precise.



REMOTE TOUCH

Enter a new dimension of intuitive driving with remote touch and touch screen functionality. With single-press confirmation, drivers are able to interact with the central multimedia screen display which makes it easy and convenient to control the new Lexus IS. The centre display now offers both touch operation and remote operation for enhanced usability.



DUAL-ZONE CLIMATE CONTROL

In the Lexus IS, both the driver and the front passenger can adjust the temperature to suit their needs, using the Dual-Zone Climate Control system. Individual temperature controls offer a new level of independence during trips.



DRIVE MODE SELECT

In the Lexus IS, vehicle performance can easily be fine-tuned using Drive Mode Select. Decide between Eco mode for reduced emissions, Sports / Sports S+mode for amplified responsiveness and exhilaration or Normal mode for everyday driving.



CRAFTED LEATHER* SEATS

The meticulously crafted leather seats in the Lexus IS strike the perfect balance between sophistication and comfort, ensuring that the driver feels supported on every journey.





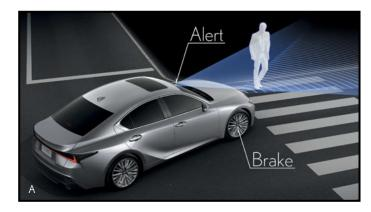
We bring the same care and attention to the Lexus IS safety features as we do to its design and performance.

With the Lexus Safety System+ 2.5*, you can enjoy true peace of mind thanks to a class-leading integrated suite of the most advanced active safety features ever included in a Lexus. These advanced active safety features ever included in a Lexus. These cutting-edge technologies, such as our Pre-Crash System cutting-edge technologies, because of the provide even greater safety and (PCS), have been evolved to provide even greater safety and confidence.

*Available on IS 300h F SPORT and IS 300h SE models only.

WHERE SAFETY

AND SOPHISTICATION MEET







A PRE-CRASH SYSTEM*

With enhanced radar and camera capabilities, this system now features intersection support for increased safety for pedestrians and vehicles. It can also help to detect the vehicle ahead, a preceding bicyclist in daytime, and a preceding pedestrian in both daytime and low-light conditions. Should the system detect a potential frontal collision, it can help provide steering assistance and automatically brake the vehicle to a stop.

B LANE TRACE ASSIST*

Lane Trace Assist with steering vibration helps the driver keep their vehicle centred in the lane, it can even provide steering assistance. Designed for added convenience and to help reduce driver strain, the system can also be used in traffic and on highways with gradual curves.

C ALL-SPEED ADAPTIVE* CRUISE CONTROL

Our cruise control technology now helps to detect an upcoming curve and can lower your speed accordingly. It also helps you maintain a pre-set speed and following distance from the vehicle ahead. Whether at highway speeds or in stopand-go traffic, the system is designed to detect if you get closer than the pre-set distance and can automatically slow your vehicle – even to a complete stop.

*Available on IS 300h F SPORT and IS 300h SE models only.







D LED AUTO HIGH-BEAM* HEADLIGHTS

To help provide greater visibility for you as well as other drivers, Intelligent High Beams offer added illumination to help keep you focused on the road. When the road ahead is clear, the system defaults to high-beam mode, then temporarily switches to low beams when it detects the headlamps or taillamps of vehicles ahead.

E BLIND SPOT MONITOR*

Blind Spot Monitor with Rear Cross Traffic Alert detects vehicles in adjacent lanes that are not visible on the door mirrors. If the driver is indicating to change lanes and a vehicle enters the blind spot, a warning signal appears on the relevant door mirror.

F PARK DISTANCE CONTROL WITH CLEARANCE SONAR

The Park Distance Control detects objects around the Lexus IS and alerts the driver with a display indicator or a buzzer to prompt immediate action. It's combined with the cutting-edge clearance sonar indicator which intuitively displays the exact position of an object in relation to the car for optimum perceptiveness.

*Available on IS 300h F SPORT and IS 300h SE models only.

UNPARALLELED TECH


LEXUS' COMPETITIVE EDGE

Japanese art is celebrated around the world for being intricately designed. Every detail is considered and is often done entirely by hand, an art mastered through the passing of time that is passed down from one generation to another.

In the new Lexus IS, exceptional craft is fused beautifully with true tradition.

Take the innovative audio system that breathes life into each driving scene: the 17*-Speaker Mark Levinson®* Premium Surround Sound Audio System that 17*-Speaker Mark Levinson®* Premium Surround Sound Audio System that 17*-Speaker Mark Levinson®* Premium Surround Sound audio has been completely revised, while the upper back speakers and audio has been completely revised, while the upper back speakers and audio amplifier have also been improved. This has increased the spread and depth of the sound so that the driver can enjoy a more three-dimensional depth of the sound so that the driver can enjoy a more three-dimensional soundstage.

*Available on select models only.







ANDROID AUTO

With Android Auto, you can now seamlessly cast your device's interface onto the vehicle's multimedia display. Play your music, send messages and navigate via your favourite apps.

APPLE CARPLAY

With Apple CarPlay integration, you can access the same familiar interface from your iPhone through the vehicle's touchscreen multimedia display. Simply connect your iPhone to get directions, make calls, send and receive messages via Siri[®], and get access to your favourite apps like Waze, Spotify and Apple AudiobooksTM.

PANORAMIC VIEW MONITOR

The new IS offers passionate design with optimal visibility, as seen in the available Panoramic View Monitor. Four high-resolution cameras mounted on the front, sides and rear of the vehicle give the driver a bird's-eye view of the near environment. Moving View and See-Through View options create a composite image of the vehicle's surroundings as on-screen guides assist with parking and tight manoeuvring.



The F SPORT, with its inspired design, combines all the necessary elements of a great sports car, worthy of any opponent. Not only is it hugely exciting to drive, but the Lexus IS 300h F SPORT also effortlessly blends genuine practicality and day-to-day ability.

From new accent stitching along the dash to larger circular air vents reminiscent of jet turbines, the details have been carefully considered. Elevating the artful interior even further, it offers distinctive ornamentation crafted with laser etching to maximise its tactile qualities.

The slimmer LED headlamps with integrated Daytime Running Lights are mirrored by the sweeping lines of the masterfully embossed Lexus IS 300h F SPORT interior door panels.

F SPORT FEATURES



F SPORT BADGE

Although discreet, the F SPORT logo is a badge of distinction. The "F" refers to the birthplace and primary testing site of our high-performance F SPORT vehicles: Fuji Speedway, located near Mount Fuji.




WHEELS

These 19-inch, staggered-width aluminium alloy wheels are not only lighter, but they also improve grip for enhanced handling and responsiveness.



F SPORT GRILLE

The grille features the mesh pattern that has been used for all F SPORT models, enhancing the brand's sporty image. The lower grille construction incorporates RC-F inspired air intakes strengthening its sporty image.



REAR SPOILER

An exclusive rear spoiler with Piano Black paint has been adopted to differentiate from the other models. The rear spoiler is provided to reduce air turbulence and enhance stability and controllability.



F SPORT STEERING WHEEL

Featuring the F SPORT logo, you'll sense a special kind of connectedness every time you take this 3-spoke leather steering wheel in your hands. Finished in perforated leather, the F SPORT gearshift design matches the steering wheel to create an exciting sports ambience.



F SPORT PEDALS

Offering excellent grip characteristics, aluminium pedals reflect the motorsport design heritage of the FSPORT model.

Engine and Drivetrain	Lexus IS 300h EX	Lexus IS 300h F SPORT	Lexus IS 300h SE
Adaptive Variable Suspension (AVS)		:	
Bore x Stroke (mm)	90.0 x 98.0	90.0 × 98.0	90.0 x 98.0
Driven Wheels	RWD	RWD	RWD
Fuel System	Petrol Hybrid-EFI	Petrol Hybrid-EFI	Petrol Hybrid-EFI
Maximum Power (kW @ r/min)	133@6000	133@6000	133@6000
Maximum Torque (Nm @ r/min)	221@4200-5400	221@4200-5400	221@4200-5400
Number of Cylinders and Arrangement	Inline-4	Inline-4	Inline-4
Starting System	Push Start	Push Start	Push Start
Suspension (Rear)	Multilink	Multilink	Multilink
Transmission	ECVT	ECVT	ECVT
Suspension (Front)	Double Wishbone	Double Wishbone	Double Wishbone
Paddle Shift	• •	• •	• •
Engine Capacity (Litre)	2.5	2.5	2.5
Exterior Features	2.0	2.5	2.5
Daytime Running Light	LED	LED	LED
Door Outside Handles	Colour Coded – Smart Entry	Colour Coded – Smart Entry	Colour Coded – Smart Entry
Front Bumper	Colour Coded – Smart Entry Colour Coded	F SPORT	Colour Coded - Smart Entry Colour Coded
Headlights	LED	LED – Auto High Beam	LED – Auto High Beam
Headlamps Cleaner	·	LED - Auto riigh beam	LED – Auto riigh beam
Headlamp Levelling	Automatic	Automatic	Automatic
		Auto Light Control System, Autocut	Auto Light Control System, Autocut
Light Control System	Auto Light Control System, Autocut		
Luggage Boot/Rear Door	Power	Power	Power
Side Mirrors	Colour Coded, Power, Retractable, Heated	Colour Coded, Power, Auto-Retractable, Electrochromatic, Memory, Blind Spot Monitor (BSM), Heated, Reverse-Linked Tilt	Colour Coded, Power, Auto-Retractable, Electrochromatic, Memory, Blind Spot Monitor (BSM), Heated, Reverse-Linked Tilt
Front Grille	Black	F SPORT	Black
Rear Bumper	Colour Coded	F SPORT	Colour Coded
Rear Lights	LED + Bulb Type	LED + Bulb Type	LED + Bulb Type
Rear Fog Lamp	•		
Front Side Glass	UV Cut, Water Repellent	UV Cut, Water Repellent	UV Cut, Water Repellent
Front Window Wiper	Auto, Rain-sensing	Auto, Rain-sensing	Auto, Rain-sensing
Interior Features			
Package Trim and Tonneau Cover	•		
Coat Hook	2	2	2
Clock	Analogue with GPS, Digital Meter	Analogue with GPS, Digital Meter	Analogue with GPS, Digital Meter
Cupholders	4	4	4
Door Scuff Plate	Resin	Stainless Steel	Stainless Steel
Floor Carpet Trim	Carpet	Carpet	Carpet
Front Headrest	Adjustable – 2	Adjustable – 2	Adjustable – 2
Rear-View Mirror	Electrochromatic (EC)	Electrochromatic (EC)	Electrochromatic (EC)
Key Reminder Warning	Buzzer	Buzzer	Buzzer
Meter Illumination Control			
Overhead Console			Moonroof
2nd-Row Seats	60:40	60:40	60:40
Seat Trim	Synthetic Leather	Smooth Leather	Smooth Leather
Shift Lever and Knob	Leather	Leather, F SPORT	Leather
Steering Wheel	3 Spoke/Leather	3 Spoke/F SPORT	3 Spoke/Leather
Centre Console	Вох	Вох	Вох

Safety	Lexus IS 300h EX	Lexus IS 300h F SPORT	Lexus IS 300h SE
Airbag On-Off Switch	·		
Anti-Theft System	Siren/Alarm, Tilt Sensor, Intrusion Sensor	Siren/Tilt Sensor, Intrusion Sensor, Alarm	Siren/Tilt Sensor, Intrusion Sensor, Alarm
Auto Door Lock	Speed Dependent	Speed Dependent	Speed Dependent
Centre Rear Seat Belt	3-Point	3-Point	3-Point
Child Lock	·		
Child Restraint System (ISOFIX)	2	2	2
Emergency Brake Signal			
Parking Brake	Electric	Electric	Electric
Front Brake	Ventilated Disc	Ventilated Disc	Ventilated Disc
Front Seat Belts	Pretensioner, Force Limiter, Tension Reducer	Pretensioner, Force Limiter, Tension Reducer	Pretensioner, Force Limiter, Tension Reducer
Power Door Lock	Double Lock	Double Lock	Double Lock
Pre-Crash System (Brake Synchronised)			
Rear Brake	Ventilated	Ventilated	Ventilated
Rear Seat Belts	ELR	ELR	ELR
Seat Belt Warning	Front + Rear/Buzzer + Light	Front + Rear/Buzzer + Light	Front + Rear/Buzzer + Light
Wireless Door Lock	Smart Entry	Smart Entry	Smart Entry
Brake Warning	Buzzer	Buzzer	Buzzer
Airbags	Driver, Passenger, Knee, Curtain, Front Side, Rear Side	Driver, Passenger, Knee, Curtain, Front Side, Rear Side	Driver, Passenger, Knee, Curtain, Front Side, Rear Side
Rear Seat Reminder			
Driver Support Systems			
Tyre Pressure Monitor	Auto Location	Auto Location	Auto Location
Park Distance Control	Front + Rear, Intelligent Clearance Sonar, Support Brake	Front + Rear, Intelligent Clearance Sonar, Support Brake	Front + Rear, Intelligent Clearance Sonar, Support Brake
Anti-Lock Braking System (ABS)	· ·		
Blind Spot Monitor (BSM)		With Rear Cross Traffic Alert	With Rear Cross Traffic Alert
Brake Assist (BA)			
Electronic Brake Force Distribution (EBD)		·	·
Hill Assist Control (HAC)	·		·
Traction Control (TRC)		·	·
Vehicle Dynamic Integrated Management (VDIM)	·	·	·
Vehicle Stability Control (VSC)	·	·	·
Drive Mode Select	Eco, Normal, Sport	Eco, Normal, Sport, Sport S+	Eco, Normal, Sport
Lane Keeping System		Steering Vibration, Lane Trace Assist	Lane Trace Assist, Steering Vibration
Performance			
Acceleration 0–100 (sec)	8.7	8.7	8.7
Top Speed (km/h)	200	200	200
Fuel Consumption (Combined Cycle) (L/100km)	5.2	5.2	5.2
CO2 (g/km)	122	122	122
Service and Warranty			
Service Interval	12 Months/15 000km	12 Months/15 000km	12 Months/15 000km
Warranty	7 Years/105 000km	7 Years/105 000km	7 Years/105 000km
Maintenance Plan	7 Years/105 000km	7 Years/105 000km	7 Years/105 000km
Wheels and Tyres			
Spare Tyre	Without (Repair Kit Included)	Without (Repair Kit Included)	Without (Repair Kit Included)
Wheel and Tyre	F:235-45R18 – Alloy/R:235-45R18 – Alloy	F:235-40R19 – Aluminium/R:265-35R19 – Aluminium	F:235-45R18 – Alloy/R:235-45R18 – Alloy
Styling			
Rear Spoiler		·	
Roof	Standard Roof	Standard Roof	Moonroof, Tilt & Slide
	•		

Convenience	Lexus IS 300h EX	Lexus IS 300h F SPORT	Lexus IS 300h SE
Cruise Control		Adaptive, All Speed	Adaptive, All Speed
Air Conditioner	Auto Dual-Zone	Auto Dual-Zone	Auto Dual-Zone
Audio System	Lexus Premium/EMV	Mark Levinson®/EMV	Mark Levinson®/EMV
Auxiliary Input			
Reverse Camera	BGM/With Guidelines, Smart Camera	BGM/With Guidelines, Panoramic View Monitor	BGM/With Guidelines, Panoramic View Monitor
Bluetooth		•	•
Disc Type	DVD	DVD	DVD
Front Armrest			
Front Seat Adjustment	Driver + Passenger Power	Driver + Passenger Power/Driver Memory	Driver + Passenger Power/Driver Memory
Front Seat Vertical Adjuster	Driver + Passenger Power	Driver + Passenger Power/Driver Memory	Driver + Passenger Power/Driver Memory
Light Reminder Warning	Buzzer	Buzzer	Buzzer
Multi-Information Display	TFT	TFT	TFT
Navigation System	EMV	EMV	EMV
Power Socket	Front – 12V	Front – 12V	Front – 12V
Power Steering	Electric (EPS)	Electric (EPS)	Electric (EPS)
Electric Windows	All	All	All
Rear Armrest	2 Cupholders	2 Cupholders	2 Cupholders
Seat Heater	Driver and Passenger Only	Driver and Passenger Only	Driver and Passenger Only
Seat Lumbar Support	Driver 2-Way, Power	Driver 2-Way, Power	Driver 2-Way, Power
Seat Ventilation	Without	Front Only	Front Only
Speakers	10	17	17
Steering Column Adjustments	Power/Tilt & Telescopic	Power/Tilt & Telescopic	Power/Tilt & Telescopic
Steering Switches	Audio, Telephone, Cruise Control, Info Display, Voice Command	Audio, Telephone, Info Display, Voice Command, Adaptive Cruise Control, Lane Trace Assist	Audio, Telephone, Info Display, Voice Command, Adaptive Cruise Control, Lane Trace Assist
Sun Visor		Mirror With Cover, Ticket Holder Driver + Passenger	Mirror With Cover, Ticket Holder Driver + Passenger
USB	2	2	2
Android Auto & Apple CarPlay			
Lexus Connect Enabled			
Dimensions and Capacities			
Front Overhang (mm)	875	875	875
Front Tread (mm)	1580	1580	1580
Gross Combination Mass (GCM)	2140	2140	2140
Ground Clearance (mm)	140	140	140
Gross Vehicle Mass (GVM)	2140	2140	2140
Height (mm)	1435	1435	1435
Kerb Weight (kg)	1700-1735	1700-1735	1700-1735
Length (mm)	4710	4710	4710
Luggage Capacity (L)	450	450	450
Rear Overhang (mm)	1035	1035	1035
Rear Tread (mm)	1605	1575	1605
Turning Circle (Tyres, m)	5.2	5.2	5.2
Wheelbase (mm)	2800	2800	2800
		2000	

EXTERIOR COLOURS



F SPORT MODEL ONLY

AVAILABLE ON



1L2 SONIC IRIDIUM AVAILABLE ON EX | SE* | F SPORT*



8X1 POSEIDON BLUE AVAILABLE ON F SPORT* MODEL ONLY



O85 WHITE QUARTZ AVAILABLE ON EX | SE MODELS ONLY



223 GRAPHITE BLACK AVAILABLE ON EX* | SE* | F SPORT*

8Y6 CELESTIAL BLUE

EX* | SE* | F SPORT*

INTERIOR TRIM COLOURS

AVAILABLE ON



1J7 SONIC TITANIUM AVAILABLE ON EX | SE* | F SPORT



3R1 MORELLO RED AVAILABLE ON EX* | SE* MODELS ONLY



1L1 SONIC CHROME AVAILABLE ON EX* | SE | F SPORT*



3T5 SOLAR STORM RED AVAILABLE ON F SPORT* MODEL ONLY

OCHER EX* | SE* MODELS



F SPORT BLACK
AVAILABLE ON
F SPORT MODEL ONLY



BLACK EX | SE MODELS



F SPORT WHITE AVAILABLE ON F SPORT* MODEL ONLY



DARK ROSE EX* | SE* MODELS



F SPORT FLARE RED AVAILABLE ON F SPORT MODEL ONLY

^{*}Customer order only.

EXPERIENCE ULTIMATE CONNECTIVITY WITH MYLEXUS

All Lexus vehicles can now be connected to the MyLexus App on your mobile phone, giving you more control of your driving experience and opening up a whole new world of personalised offerings and customisable features so that you can:



IN-CAR Wi-Fi*

Connect to Wi-Fi



GPS LOCATOR

Always know your vehicle's GPS location



LOGBOOK

Have access to a digital logbook



DRIVER NOTIFICATIONS

Important reminders like licence renewal



BATTERY HEALTH CHECK

Check your battery health



SERVICE BOOKING

Manage your services



ROADSIDE ASSISTANCE

Get real-time roadside assistance



DRIVER RATING

Receive a driver rating



FLEET MANAGEMENT

Monitor your fleet



LICENCE RENEWAL

Car licence renewal available

AND MORE

The above features are not all; there are loads of other features available to further enhance driver and guest safety, convenience and comfort, and plenty more to come to make your driving experience better and better with every kilometre.



FIND OUT MORE AT LEXUS.CO.ZA/MYLEXUS

*15GB Free data once-off upon activation. Ts&Cs apply. Available in South Africa only.



LEXUS **MAINTENANCE**

INTRODUCTION

At Lexus, we take pride in the advanced engineering and craftsmanship of the vehicles we build. For that reason, our Warranty and Distance Plans are designed to provide Lexus owners with seamless vehicle maintenance and complete peace of mind. The Lexus Warranty and Distance Plans both enjoy full support by Lexus SA and offer customers access to specialised servicing, maintenance and repair at any Lexus dealer in South Africa, Namibia and Botswana.

WARRANTY AND DISTANCE PLANS

To complement its comprehensive Warranty, the IS features a Distance Plan Complete that provides for service and maintenance costs. The option to extend the period of cover is available for both the Warranty and Distance Plan Complete. These options can be discussed with your Lexus dealer. To familiarise yourself with the cover provided by Warranty and Distance Plan on the IS, please consider the information below.

WARRANTY

- Duration: 7 Years or 105 000km from original date of sale.
- Cover: Repair or replacement of components that fail or malfunction as a result of manufacturing or material defect.

DISTANCE PLAN

For the Lexus IS, all Distance Plans have been improved. All Lexus IS models are covered by a Distance Plan Complete full maintenance plan for 7 Years/105 000km as well as a comprehensive manufacturer's warranty the IS range has a Hybrid Battery Warranty of 8 Years/195 000km.

Consult with your Lexus dealer for more information on the terms and conditions of the Warranty and Distance Plan Complete offered on the IS.

LEXUS LIFE

Our online magazine, Lexus Life celebrates innovative design, sustainable technologies and premium experiences around the globe.

Download the app from Google Play or the App Store. Keep up to date with all things Lexus here:

www.lexus.co.za/lexus-life



Certain vehicle details and specifications contained in this brochure may differ from available models. Toyota Motor Corporation of Japan and Toyota SA (Pty) Ltd. make no warranties, either expressed or implied, concerning the verisimilitude of contained material. Toyota reserves the right to alter any details of specifications and equipment without notice. Waste Tyre Registration Number: TPREGOO3IGAU.

© 2015 Lexus South Africa* reserves the right to alter any details of specifications and equipment without notice. Details of specifications and equipment are also subject to change to suit local conditions and requirements. Please enquire at your local Lexus Authorised Dealer of any such changes that might be required for your area.



Find Lexus South Africa on: Lexus South Africa @Lexus_SA lexus_southafrica For a detailed list of specifications please visit www.lexus.co.za