

To craft the most amazing machines, you don't start with machines at all. You start with people. Experience the all-new Lexus RX range, designed with next-generation technology so intuitive and personal, it feels like an extension of you. And in adding the RX 450h+ to the line-up, obsession reveals itself as intuitive connections merge man with machine.

Model shown: RX 450h+.
South African vehicle specifications may differ.

INTRODUCING LEXUS RX 450h+

With its unique Plug-in Hybrid Electric power source, the RX 450h+ ensures you're always able to make the most of the 136kW, 2.5-litre four-cylinder engine that's paired with a high-capacity lithium-ion battery. And with an electric mode range of approximately 66km, fuel consumption of just 1.3L/100km and all-wheel drive, there's nowhere you can't go.

Model shown: RX 450h+. South African vehicle specifications may differ.

LEXUS RX 350

Reimagined from the ground up, the all-new RX boasts a 205kW, turbocharged 2.4-litre engine and eight-speed automatic transmission. Updated innovations now include standard Lexus Safety System+ 3.0 and e-Latch system with Safe Exit Assist creating class-leading standard safety equipment that puts you first.

LEXUS RX 350h

Enjoy exceptional efficiency and seamless acceleration. The RX hybrid pairs a potent, naturally aspirated 2.5-litre four-cylinder engine with powerful electric motors for an impressive 140kW and 5.4L/100km combined estimate, along with all-wheel drive performance, offering you the best of both worlds, without compromise.



LEXUS RX 500h F SPORT

Our boldest expression of the RX yet. The first-ever RX hybrid F SPORT performance thrills with its innovative turbocharged electrified powertrain, and its intelligent DIRECT4 all-wheel drive system. Boasting an astonishing 202kW of power and a top speed of 210km/h, this is our fastest RX hybrid model to date.

OBSESSED WITH SUPERIOR POWER

There's no luxury quite like choice, and the all-new RX range's four distinct powertrains will give you a good deal to contemplate. Consider the 2.4-litre turbocharged in-line engine that's rated at 205kW and produces 430Nm of torque at 1700-3600rpm. The 2.5-litre, 140kW petrol-electric hybrid that will deliver fuel consumption of just 5.4L/100km. The unique Plug-in Hybrid Electric Vehicle with its 136kW, 2,5-litre motor and high-performance lithium-ion battery. Or the mighty 202kW and 460nm of torque on offer in our fastest RX hybrid model to date. Choice is luxury, but choice is also power.



ALL-WHEEL DRIVE

Fundamental to this RX's expression of performance is its innovative all-wheel drive (AWD) system, which automatically sends power to two or four wheels as needed to improve traction. The innovative drivetrain can redistribute power between the front and rear axles from 50/50 to as much as 30/70, if needed. Alongside this technology comes Cornering Control that corrects oversteer and understeer. All this ensures you get an engaging drive when you desire it. This is driving, evolved.



Front suspension (2.4L petrol) with AVS.



Rear suspension (2.4L petrol) with AVS.



Engine (2.4L petrol).

ADAPTIVE VARIABLE SUSPENSION (AVS)

The all-new RX is equipped with Adaptive Variable Suspension (AVS) which monitors and collects data to make precision adjustments to optimise control on all road surfaces, in all scenarios. When you find yourself on rough road surfaces, the variable suspension reduces damping force to absorb bumps and provide a smooth, comfortable and luxurious ride.





OBSESSED WITH REFINED DESIGN

More than a concept. A statement. The all-new RX has been completely reimagined to offer an uncompromising vision of style, luxury and performance. Up front, its excessive reinterpretation of the signature spindle grille is flanked by a pair of exquisite, jewel-like headlamps. Its body, elegantly shaped to evoke power and grace.

And in the rear, the new LED blade tail lamp will ensure that this luxury SUV leaves an indelible impression. Its all-new chassis is lighter, lower and stronger than before and is paired with an expertly tuned suspension to deliver agile handling and a ride that's as smooth as it is responsive. Obsession reveals itself when every facet delivers a superior driving experience.



OBSESSED WITH SEAMLESS CONNECTION

Forging a deeper connection between driver and car: this is the philosophy that goes into the driver-focused cockpit of the all-new RX. When crafting the interior, Lexus designers focused on creating a space that was open and inviting, with easy access to the things a driver needs most. Front seats offer an ideal blend of comfort and support, and for the driver, an ergonomically shaped steering wheel and intuitive controls fall easily to hand. From the seating position to the angle of the windshield, everything is optimised to enhance outward visibility. And an elegantly concealed console storage area and available wireless charging tray help provide easy access to all those important day-to-day items. Obsession reveals itself when technology isn't second to none, but second nature.

MARK LEVINSON® PUREPLAY SURROUND SOUND

Unlock a deeper appreciation of sound and experience music in its highest fidelity with available Mark Levinson® PurePlay Surround Sound*. Boasting 1800 watts and 21 speakers* meticulously positioned throughout the cabin, this bespoke system envelops you in a three-dimensional soundscape that's crafted by the same masters who engineer six-figure home audio systems. Hear the world in its full range of colours.

AMBIENT LED

Adding intrigue to the interior, available thematic ambient LED lighting can be tailored to suit one's mood. Choose from 64 colour tones and create entire worlds of sensation. Soft lighting also illuminates the area surrounding the vehicle the moment you approach, for added visibility and peace of mind, pushing the boundaries of how a car can make you feel.

LEXUS INTERFACE

Go beyond interaction. Experience connection, where technology can learn to understand you. Case in point, the Lexus Multimedia System seamlessly connects you via touchscreen or voice. The Lexus Multimedia System seamlessly integrates wirelessly to Apple CarPlay or to Android Auto via cable.

HEADS-UP DISPLAY

To help keep your focus on the road ahead, a 10-inch Heads-Up Display projects key information, such as current vehicle speed or specific navigation directions, at customisable heights onto the windshield, connecting the driver to the vehicle like never before.

DIGITAL REAR-VIEW MIRROR

The digital rear-view mirror can help increase your field of vision via a high-definition camera that's designed to provide an unobstructed view of the road behind you. Simply toggle the lever to switch between analogue and digital mirror modes to flaunt the technological powers of the most advanced RX ever.

Model shown: RX 500h F SPORT.
South African vehicle specifications may differ.



OBSESSED WITH PEACE OF MIND

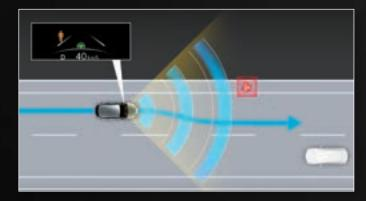
When you're obsessed with safety, every detail matters. That's why the all-new RX includes the Lexus Safety System+ 3.0, an integrated suite of class-leading standard active safety equipment, designed to give you peace of mind, at all times. Obsession reveals itself when peace of mind pioneers a more confident driving experience.



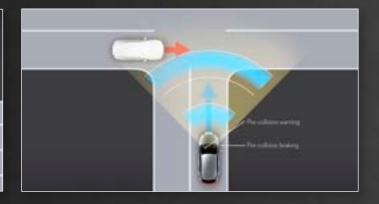
PRE-COLLISION SYSTEM WITH PEDESTRIAN DETECTION AND INTERSECTION SUPPORT

INTERSECTION COLLISION AVOIDANCE SUPPORT

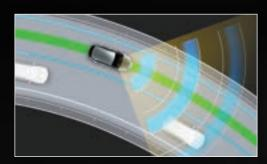
INTERSECTION COLLISION AVOIDANCE SUPPORT (CROSSING VEHICLE)







With enhanced radar and camera capabilities, this system is capable of detecting motorcycles and, under certain circumstances, can provide support to ward off or mitigate collisions with oncoming vehicles and vehicles that are crossing at intersections. This intelligent system can also detect cyclists and pedestrians in certain situations, picking them up as potential hazards when turning left or right at an intersection. Should the system detect a potential frontal collision, it can help provide steering assistance and/or automatically brake to help mitigate or avoid collision. Spot the danger before you even know it's there. And in the RX 450+ the system is deployed to provide Intelligent Park Assist to get you in and out of any tight spot.



LANE KEEPING SYSTEM WITH LANE TRACING ASSIST

When all-speed Adaptive Cruise
Control with Curve Speed
Management is enabled, this hands-on
system monitors visible lane markings
and can recognise vehicles ahead.
To help the driver keep their vehicle
centred in the lane, it can provide
steering assistance. Designed for
peace of mind, the system can even be
used in traffic and on highways with
gradual curves. Summon your assistant
at the simple press of a button.



INTELLIGENT HIGH-BEAM HEADLAMPS

To help provide greater visibility for you as well as other drivers, Intelligent High-Beam headlamps offer added illumination to help keep you focused on the road. When the road ahead is clear, the system defaults to high-beam mode, then temporarily switches to low beams when it detects the headlamps or tail lamps of vehicles ahead so you can see and be seen.

Images shown for illustrative purposes.

South African vehicle specifications may differ.

OBSESSED WITH PLUG-IN HYBRID ELECTRIC VEHICLES







The unique Plug-in Hybrid Electric Vehicle (PHEV) technology represents more than our obsession with innovation. It represents our ongoing obsession with creating vehicles for an increasingly cleaner, healthier world. In the Lexus RX 450h+, a powerful 136kW, 2.5-litre, four-cylinder engine is paired with an 18.1kWh, high-performance lithium ion battery, allowing this astonishing vehicle to use electricity as its primary power source, with the convenience of petrol when needed. And that means less petrol is used on any journey. Even when the battery is running low, the vehicle switches to hybrid mode rather than petrol alone, maintaining and charging the battery level as you drive. All of which results in lower emissions – and exceptional driving responsiveness for ultimate control and peace of mind.



	Lexus RX 350	Lexus RX 350h	Lexus RX 350 F SPORT	Lexus RX 450h+	Lexus RX 500h F SPORT
Engine and Drivetrain					
Adaptive Variable Suspension (AVS)	•	•			
Driven Wheels	AWD	AWD	AWD	AWD E-FOUR	AWD
Maximum Power (kW @ r/min)	205@6000	140@6000	205@6000	136@6000	202@6000
Maximum Torque (Nm @ r/min)	430@1700-3600	239@4300-4500	430@1700-3600	227@3200-3700	460@2000-3000
Starting System	Push Start	Push Start	Push Start	Push Start	Push Start
Total System Output (kW)	•	184		227	273
Transmission	Automatic – 8-Speed	CVT	Automatic – 8-Speed	CVT	Automatic – 6-Speed
Turbocharger	•				•
Paddle Shift		•			
Engine Capacity (Litre)	2.4	2.5	2.4	2.5	2.4
HV Battery Type	•	Nickel-Metal Hydride		Lithium Ion	Nickel-Metal Hydride
Charger	,	•	•	Standard AC (6.6 kw)	
EV Driving Range (kms)	•			66.5	
Exterior Features					
LED Daytime Running Lights	•	•			•
Door Outside Handles	Colour Coded – Smart Entry	Colour Coded – Smart Entry	Colour Coded – Smart Entry	Colour Coded-Smart Entry	Colour Coded – Smart Entry
Front Bumper	Colour Coded	Colour Coded	F SPORT	Colour Coded	F SPORT
LED Front Fog Lamps	•	•			
Headlights	LED Adaptive High-Beam System (AHS)	LED Adaptive High-Beam System (AHS)	LED Adaptive High-Beam System (AHS)	LED-Adaptive High-beam System (AHS)	LED Adaptive High-Beam System (AHS)
Dynamic Headlamp Levelling	•	•	•		•
Light Control System	Autocut	Autocut	Autocut	Autocut	Autocut
Luggage Boot/Rear Door	Power and Hands-Free	Power and Hands-Free	Power and Hands-Free	Power and Hands-free	Power and Hands-Free
Side Mirrors	Colour Coded, Power, Auto-Retractable, Electrochromatic, Memory, Blind Spot Monitor (BSM), Heated, Camera, Reverse-Linked Tilt	Colour Coded, Power, Auto-Retractable, Electrochromatic, Memory, Blind Spot Monitor (BSM), Heated, Camera, Reverse-Linked Tilt	Gloss Black, Power, Auto-Retractable, Electrochromatic, Memory, Blind Spot Monitor (BSM), Heated, Camera, Reverse-Linked Tilt	Colour Coded, Power, Electrochromatic, Blind Spot Monitor (BSM), Heated, Camera, Reverse-linked Tilt	Colour Coded, Power, Auto-Retractable, Electrochromatic, Memory, Blind Spot Monitor (BSM), Heated, Camera, Reverse-Linked Tilt
Front Grille	Black	Black	F SPORT	Black	F SPORT
Rear Bumper	Colour Coded	Colour Coded	F SPORT	Colour Coded	F SPORT
LED Rear Lights	•	•	•		
Rear Fog Lamp					
Front Window Wiper	Auto, Rain-sensing, Time Adjustable	Auto, Rain-sensing, Time Adjustable	Auto, Rain-sensing, Time Adjustable	Auto, Rain-sensing, Time Adjustable	Auto, Rain-sensing, Time Adjustable
Rear Window Wiper	•	•	•	•	•
Interior Features					
Cupholders	2	2	2	2	2
Door Inside Handles	Paint-e-Latch	Paint-e-Latch	Paint-e-Latch	Paint-e-Latch	Paint-e-Latch
Front Headrest	Adjustable-2	Adjustable-2	Adjustable-4	Adjustable-2	Adjustable-4
Rear-View Mirror	Digital	Digital	Digital	Digital	Digital
Key Reminder Warning	•	•	•		•
Overhead Console	Panoramic Roof	Panoramic Roof	Panoramic Roof	Panoramic Roof	Panoramic Roof
2nd-Row Seats	40:20:40 – Power	40:20:40 – Power	40:20:40 - Power	40:20:40 – Power	40:20:40 – Power
Seat Trim	Semi-Aniline Leather	Semi-Aniline Leather	F SPORT	Semi-Aniline Leather	F SPORT
Shift Lever and Knob	Leather	Leather	F SPORT	Leather	F SPORT
Steering Wheel	3 Spoke/Wood, Leather, Heated	4 Spoke/Wood, Leather, Heated	3 Spoke/F SPORT, Heated	4 Spoke/Wood, Leather, Heated	4 Spoke/F SPORT, Heated
Safety					
Airbag On-Off Switch	•	•			
Anti-Theft System	Siren/Alarm, Immobiliser, Intrusion Sensor, Tilt Sensor	Siren/Alarm, Immobiliser, Intrusion Sensor, Tilt Sensor	Siren/Alarm, Immobiliser, Intrusion Sensor, Tilt Sensor	Siren/Alarm, Immobiliser, Intrusion Sensor, Tilt Sensor	Siren/Alarm, Immobiliser, Intrusion Sensor, Tilt Sensor
Speed Dependent Auto Door Lock	•	•	•	•	
Centre Rear Seat Belt	·	•	·	·	·
Child Lock	·	•	•		·

Safetv	Lexus RX 350	Lexus RX 350h	Lexus RX 350 F SPORT	Lexus RX 450h+	Lexus RX 500h F SPORT
Child Restraint System (ISOFIX)	2	2	2	2	2
Emergency Brake Signal		•	•		
Parking Brake	Electric	Electric	Electric	Electric	Electric
Speed Dependent Auto Door Lock	•	•	•		
Centre Rear Seatbelt		•	•		
Child Lock					
Pre-Crash System (Brake Synchronised)					
Seat Belt Warning	Front + Rear				
Wireless Door Lock	Smart Entry				
Airbags	Driver, Passenger, Side, Curtain, Driver Knee, Passenger Seat Cushion	Driver, Passenger, Side, Curtain, Driver Knee, Passenger Seat Cushion	Driver, Passenger, Side, Curtain, Driver Knee, Passenger Seat Cushion	Driver, Passenger, Side, Curtain, Driver Knee, Passenger Seat Cushion	Driver, Passenger, Side, Curtain, Driver Knee, Passenger Seat Cushion
Lexus Safety Sense	•	•	•		
Anti-Theft System	Siren/Alarm, Immobiliser, Intrusion Sensor, Tilt Sensor				
Driver Support Systems					
Tyre Pressure Monitor					
Park Distance Control	Intelligent Clearance Sonar, Rear Cross Traffic Alert + Braking	Intelligent Clearance Sonar, Rear Cross Traffic Alert + Braking	Intelligent Clearance Sonar, Rear Cross Traffic Alert + Braking	Intelligent Clearance Sonar, Rear Cross Traffic Alert + Braking	Intelligent Clearance Sonar, Rear Cross Traffic Alert + Braking
Anti-Lock Braking System (ABS) Brake Assist (BA)	·	•	•	•	•
Blind Spot Monitor (BSM)	With Rear Cross Traffic Alert, Safe Exit Assist	With Rear Cross Traffic Alert, Safe Exit Assist	With Rear Cross Traffic Alert, Safe Exit Assist	With Rear Cross Traffic Alert, Safe Exit Assist	With Rear Cross Traffic Alert, Safe Exit Assist
Electronic Brake Force Distribution (EBD)	·	•	•	·	·
Hill Assist Control (HAC) and Traction Control (TRC)	•	•	•	•	
Multi-Terrain Select (MTS)	·	•	•	•	•
Vehicle Dynamic Integrated Management (VDIM)					
Vehicle Stability Control (VSC)	·	•	·	•	•
Drive Mode Select	Eco, Normal, Sport				
Downhill Assist Control (DAC)	·		·	·	
Lane Keeping System	Steering Vibration, Lane Trace Assist				
Intelligent Park Assist				•	·
Active Noise Control	·		·		•
Active Cornering Assist (ACA)	•	·	·	·	·
Performance	000	000	000	200	210
Top Speed (km/h) Fuel Consumption (Combined Cycle)	200	200	200	200	210
(L/100km)	8.7	5.4	8.7	1.3	6.5
CO ₂ (g/km)	197	123	197	29	148
Service and Warranty	10 M . I. /15 000L	10 M /1E 0001	10 M /15 0001	10 11 115 000 1	10 M . I . II F 0001
Service Interval	12 Months/15 000km	12 Months/15 000km	12 Months/15 000km	12 months/15 000 km	12 Months/15 000km
Warranty Maintenance Plan	7 Years/105 000km 7 Years/105 000km	7 Years/105 000km 7 Years/105 000km	7 Years/105 000km 7 Years/105 000km	7 years/105 000 km 7 years/105 000 km	7 Years/105 000km 7 Years/105 000km
Wheels and Tyres	/ Tears/TUD UUUkm	/ Tears/TUD UUUKM	/ Tears/100 000km	/ years/103 000 km	/ Tears/100 000km
Spare Tyre	Space Saver	Space Saver	Space Saver	Without (Repair Kit Included)	Space Saver
Wheel and Tyre	235-50R21 Alloy	235-50R21 Alloy	Space Saver 235-50R21 Alloy	235-50R21 Alloy	235-50R21 Alloy
Styling	ZJJ-JUNZI Alluy	ZJJ-JURZI Alluy	ZJJ-JURZI AIIUY	Z33-3URZ1 Alloy	Z33-30KZI Alloy
Rear Spoiler					
Roof Rails		•	•	•	
Roof	Tilt & Slide, Panoramic				
Koot	lilt & Slide, Panoramic				

SPECIFICATIONS

	Lexus RX 350	Lexus RX 350h	Lexus RX 350 F SPORT	Lexus RX 450h+	Lexus RX 500h F SPORT
Convenience					
Cruise Control	Adaptive, All Speed				
Air Conditioner	Auto 3-Zone, Nano	Auto 3-Zone, Nano	Auto 3-Zone, Nano	Auto-3-Zone, Nano, Humidity Sensor	Auto 3-Zone, Nano
Audio System	Mark Levinson®/EMV, DAB	Mark Levinson®/EMV, DAB	Mark Levinson®/EMV, DAB	Mark Levinson®/EMV	Mark Levinson®/EMV, DAB
Reverse Camera	Display Audio/Panoramic View Monitor, Washer	Display Audio/Panoramic View Monitor, Washer	Display Audio/Panoramic View Monitor, Washer	Display Audio / Panoramic View Monitor, Washer	Display Audio/Panoramic View Monitor, Washer
Bluetooth	·	•	•		
Front Armrest	·	•	•	•	•
Front Seat Adjustment	Driver + Passenger Power/Driver + Passenger Memory	Driver + Passenger Power/Driver + Passenger Memory	Driver + Passenger Power/Driver Memory	Driver + Passenger Power/Driver + Passenger Memory	Driver + Passenger Power/Driver Memory
Heads-Up Display (HUD)	·	•	•		•
Illuminated Entry	•	•	•	•	•
Multi-Information Display	TFT Colour				
Navigation System	EMV	EMV	EMV	EMV	EMV
Power Socket	Front – 12V, Boot – 12V				
Power Steering	Electric (EPS)				
Front and Rear Seat Heater and Ventiliation	•	•	•		
Seat Lumbar Support	Driver 4-Way, Passenger 4-Way	Driver 4-Way, Passenger 4-Way	Driver 2-Way, Passenger 2-Way	Driver 4-way - Passenger 4-way	Driver 2-Way, Passenger 2-Way
Speakers	21	21	21	21	21
Steering Column Adjustments	Power/Tilt & Telescopic	Power/Tilt & Telescopic	Power/Tilt & Telescopic	Power / Tilt & Telescopic	Power/Tilt & Telescopic
Steering Switches	Audio, Info Display, Adaptive Cruise Control, Lane Trace Assist	Audio, Info Display, Adaptive Cruise Control, Lane Trace Assist	Audio, Info Display, Adaptive Cruise Control, Lane Trace Assist	Audio, Info Display, Adaptive Cruise Control, Lane Trace Assist	Audio, Info Display, Adaptive Cruise Control, Lane Trace Assist
1 USB Port (Type C – 5PCs)	·	•	•	•	•
Wireless Charger	•	•	•		•
Lexus Connect Enabled	•	•	•	•	•
Dimensions and Capacities					
Rear Overhang (mm)	960	960	960	960	960
Rear Tread (mm)	1695	1695	1695	1695	1695
Towing Capacity – Unbraked (kg)	750	750	750	750	750
Towing Capacity – Braked (kg)	2000	2000	2000	2000	2000
Turning Circle (Tyres, m)	5.9	5.9	5.9	5.9	5.5
Wheelbase (mm)	2850	2850	2850	2850	2850
Width (mm)	1920	1920	1920	1920	1920

EXTERIOR COLOURS




083 WHITE NOVA AVAILABLE ON F SPORT MODELS



085 WHITE QUARTZ AVAILABLE ON RX 350 | RX 350h | RX 450h+



1J7 SONIC TITANIUM AVAILABLE ON RX 350 | RX 350h | RX 450h+



1L1* SONIC CHROME AVAILABLE ON ALL MODELS*



4Y5* SONIC COPPER AVAILABLE ON RX 350* | RX 350h* | RX 350 F SPORT | RX 500h F SPORT | RX 450h+



6X4* TERRANE KHAKI AVAILABLE ON RX 350 | RX 350h | RX 450h+



1L2 SONIC IRIDIUM AVAILABLE ON RX 350* | RX 350h* | RX 350 F SPORT | RX 500h F SPORT | RX 450h+



223* GRAPHITE BLACK AVAILABLE ON RX 350* | RX 350h* | RX 350 F SPORT | RX 500h F SPORT | RX 450h+



3R1* MORELLO RED AVAILABLE ON RX 350 | RX 350h | RX 450h+



8X1* POSEIDON BLUE AVAILABLE ON F SPORT MODELS



8X5* OPULENT BLUE AVAILABLE ON RX 350 | RX 350h | RX 350 F SPORT | RX 450h+

INTERIOR TRIM COLOURS



FROMAGE BAMBOO AVAILABLE ON





DARK SEPIA BLACK AVAILABLE ON RX 350 | RX 350h | RX 450h+ RX 350 | RX 350h | RX 450h+ F SPORT MODELS



FROMAGE BLACK AVAILABLE ON

DARK SEPIA BAMBOO

AVAILABLE ON*



BLACK AVAILABLE ON RX 350 | RX 350h | RX 450h+ RX 350 | RX 350h | RX 450h+ RX 350 | RX 350 | RX 350h | RX 450h+ RX 350 | RX 350h | RX 450h+



F SPORT BLACK AVAILABLE ON



BLACK BAMBOO AVAILABLE ON



F SPORT DARK ROSE AVAILABLE ON F SPORT MODELS

MYLEXUS

All Lexus vehicles can now be connected to the MyLexus App on your mobile phone, giving you more control of your driving experience and opening up a whole new world of personalised offerings and customisable features so that you can:

- IN-CAR Wi-Fi*
 Connect to Wi-Fi
- GPS LOCATOR

 Always know your vehicle's GPS location
- LOGBOOK

 Have access to a digital logbook
- DRIVER NOTIFICATIONS
 Important reminders like licence renewal
- BATTERY HEALTH CHECK
 Check your battery health

SERVICE BOOKING

Manage your services

- ROADSIDE ASSISTANCE

 Get real-time roadside assistance
- DRIVER RATING
 Receive a driver rating
- FLEET MANAGEMENT

 Monitor your fleet
- LICENCE RENEWAL

 Car licence renewal available

AND MORE

The above features are not all; there are loads of other features available to further enhance driver and guest safety, convenience and comfort, and plenty more to come to make your driving experience better and better with every kilometre.



FIND OUT MORE AT LEXUS.CO.ZA/MYLEXUS

^{*25}GB Free data once-off upon activation. Ts&Cs apply. Available in South Africa only.

MAINTENANCE

INTRODUCTION

At Lexus, we take pride in the advanced engineering and craftsmanship of the vehicles we build. For that reason, our Warranty and Distance Plans are designed to provide Lexus owners with seamless vehicle maintenance and complete peace of mind. The Lexus Warranty and Distance Plans both enjoy full support by Lexus SA and offer customers access to specialised servicing, maintenance and repair at any Lexus dealer in South Africa, Namibia and Botswana.

WARRANTY AND DISTANCE PLANS

To complement its comprehensive Warranty, the RX features a Distance Plan Complete that provides for service and maintenance costs. The option to extend the period of cover is available for both the Warranty and Distance Plan Complete. These options can be discussed with your Lexus dealer. To familiarise yourself with the cover provided by Warranty and Distance Plan on the RX, please consider the information below.

DISTANCE PLAN

For the Lexus RX, all Distance Plans have been improved. All Lexus RX models are covered by Distance Plan Complete, a full maintenance plan for 7 years/105 000km, as well as a comprehensive manufacturer's Warranty. The hybrid battery has a Warranty of 8 Years/195 000km.

Consult with your Lexus dealer for more information on the terms and conditions of the Warranty and Distance Plan Complete offered on the RX.

WARRANTY

- Duration: 7 Years or 105 000km from original date of sale.
- Cover: Repair or replacement of components that fail or malfunction as a result of manufacturing or material defect.

LEXUS LIFE

Our online magazine, Lexus Life celebrates innovative design, sustainable technologies and premium experiences around the globe.

Download the app from Google Play or the App Store. Keep up to date with all things Lexus here: www.lexus.co.za/lexus-life

Certain vehicle details and specifications contained in this brochure may differ from available models. Toyota Motor Corporation of Japan and Toyota SA (Pty) Ltd. make no warranties, either expressed or implied, concerning the verisimilitude of contained material. Toyota reserves the right to alter any details of specifications and equipment without notice. Waste Tyre Registration Number: TPREG0031GAU.

© 2015 Lexus South Africa* reserves the right to alter any details of specifications and equipment without notice. Details of specifications and equipment are also subject to change to suit local conditions and requirements. Please enquire at your local Lexus Authorised Dealer of any such changes that might be required for your area.

